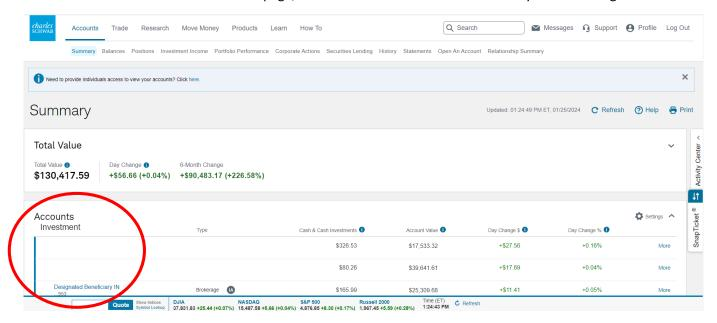
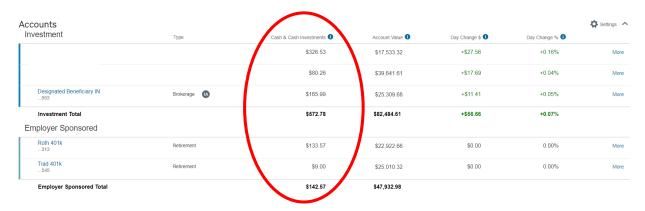
How To Check Your Account's Cash Balance in Schwab Alliance

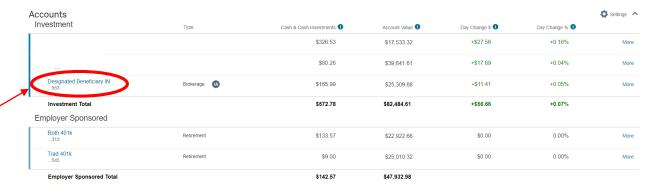
1. From the Schwab Alliance homepage, scroll to find the name of the account you are looking for:



2. You can see the cash balance from the Summary page:



3. Alternately, click on the blue hyperlink of the account, which will bring you to that specific account summary.



Which leads to this view:

